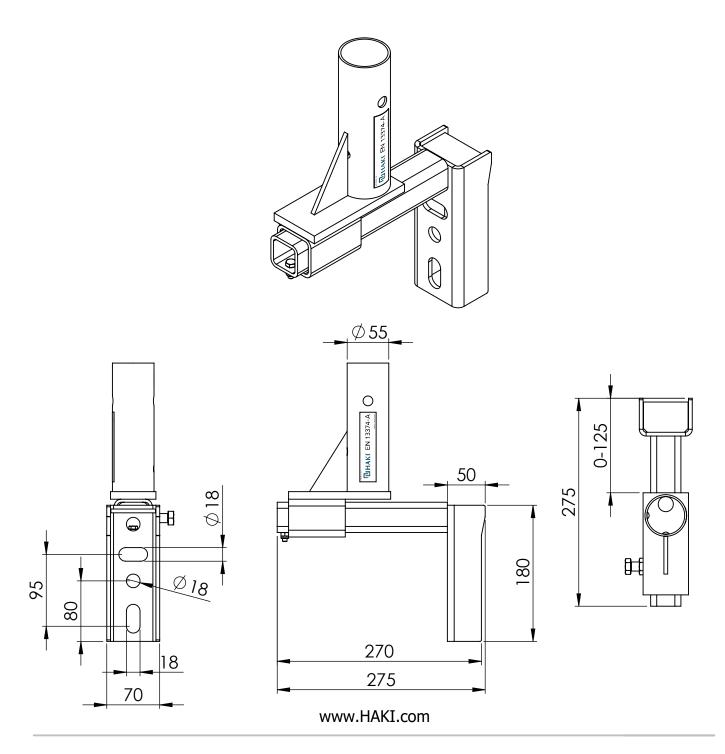


Part No.: V123-035 Name: VC Edge Flexi Attachment Weight: 3.64 kg Standard: EN 13374-A Material: Galvanised Steel Dimensions: mm

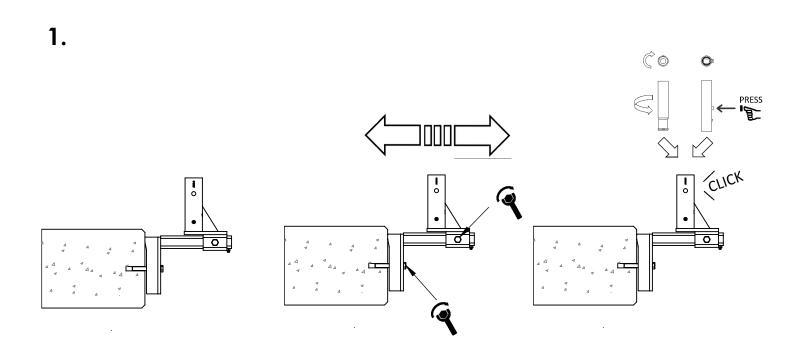


This Technical Document must always be used in conjunction with **HAKI's General Qualifications** -See below

- 1. <u>Always</u> plan your work and installation
- 2. <u>Always</u> select the right equipment
- 3. Always regularly inspect your system



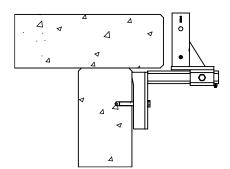


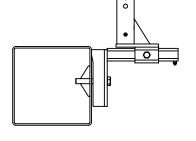


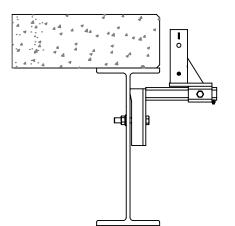
Alt a.

Alt b.

Alt c.

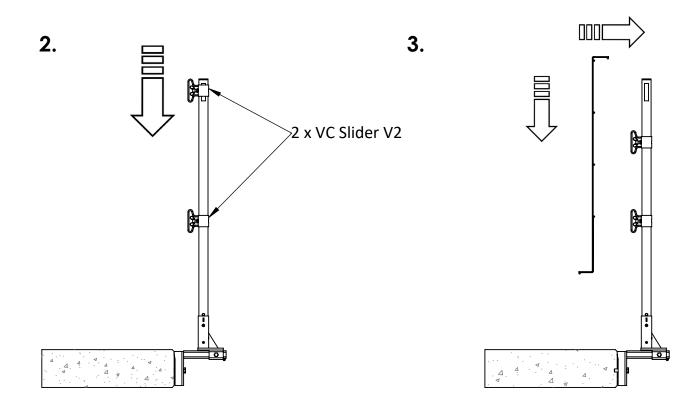


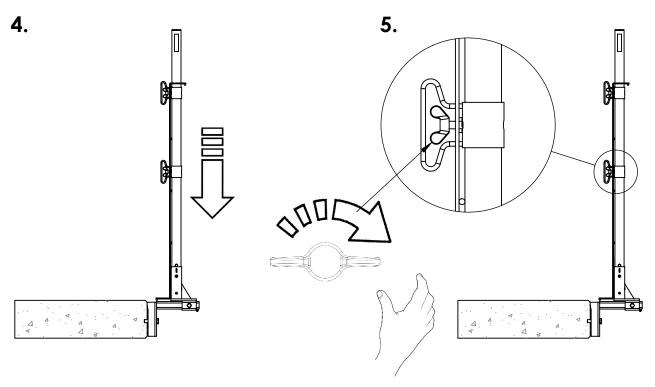




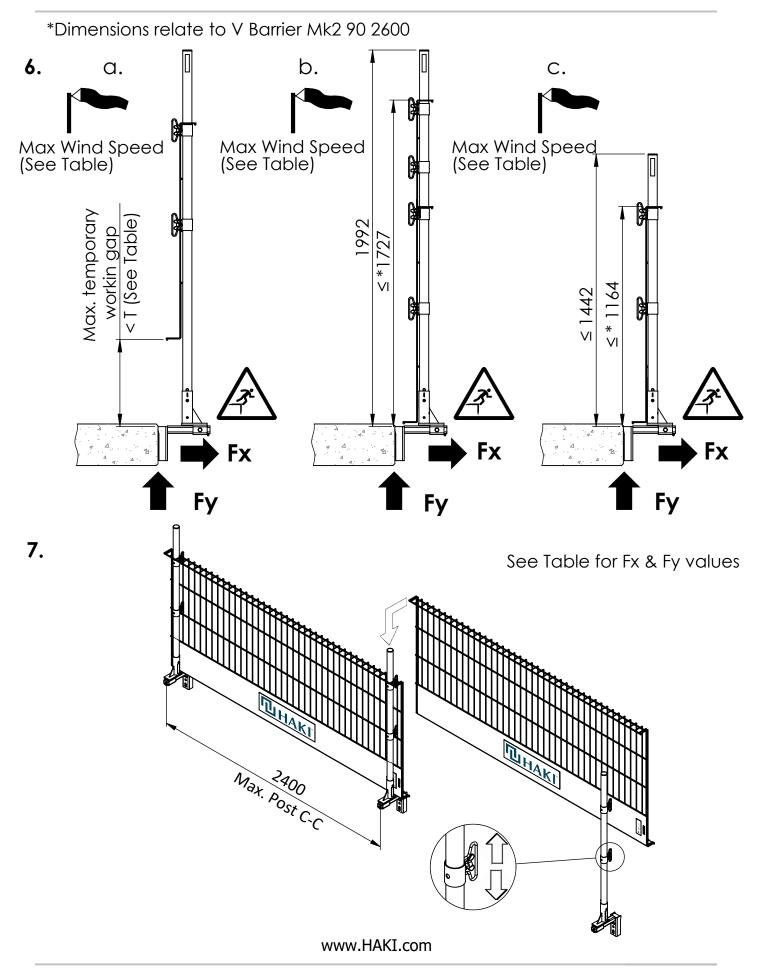
www.HAKI.com







www.HAKI.com



ШНАКІ[®]

8. Barrier Configuration:

(Applicable for both Alu Post and Ultra Post)

a. (Standard Barrier in raised position)					
Barrier	Post C-C [mm]	Raised height (T) [mm]	Max. wind speed [m/s]	Pull out Load (Fx) [kN]	Shear Load (Fy) [kN]
MK2-90	≤ 2400	516.5	32	18.4	1.6
MK4		361			
MK5		619.5			
MK6		826			1.5

b. (Standard Barrier + Make-up Barrier)						
Barrier	Make-up Barrier					
MK2-90	MK2-90/MK5	≤ 2400	32	12.4	1.8	
MK4	MK4	See the VC 1900mm HD Post table in section 9.				
MK5	MK5	≤ 2400	32	11.2	1.7	
MK6	MK6	≥ ∠400	32	10.5	1./	

	c. (Standard Barrier)						
Barrier	Post C-C [mm]	Max. wind speed [m/s]	Pull out Load (Fx) [kN]	Shear Load (Fy) [kN]			
MK2-90		37.6	9.1				
MK4	≤ 2400	33.5	10.6	1.6			
MK5	≤ 2400	39.4	9.1				
MK6		44.2	8.3	1.5			
Mk5 90 2300 - High	≤ 2100	38.5	11.9	1.4			
Mk5 90 1200 - High	≤ 1000	47.6	10.8	1.6			



b. (Standard Barrier + Make-up Barrier) + Debris Net* on Standard Barrier						
Barrier	Make-up Barrier	Post C-C [mm]	Max. wind speed [m/s]	Pull out Load (Fx) [kN]	Shear Load (Fy) [kN]	
MK2-90	MK5/MK2-90	≤ 2068	32	18.4	1.8	
MK4	MK4	See the VC 1900mm HD Post table in section 9.				
MK5	MK5	≤ 2215	32	18.4	1.7	
MK6	MK6	≤ 2400	32	10.4	1./	

	c. (Standard Barrier) + Debris Net*					
Barrier	Post C-C [mm]	Max. wind speed [m/s]	Pull out Load (Fx) [kN]	Shear Load (Fy) [kN]		
MK2-90	≤ 2400		16.8			
MK4	≤ 1978	32	18.4	1.6		
MK5	≤ 2400	32	17.3			
MK6	≤ 2400		16.1	1.5		
Mk5 90 2300 - High	N/A					
Mk5 90 1200 - High	≤ 630	32	15.1	1.6		

Note: Debris net coefficient of drag \leq 0.46 N/A - Not Applicable

Refer: TN 0011-00142

9. Barrier Configuration:

(Applicable for VC 1900mm HD Post)

All the other barrier configurations above are also applicable.

b. (Standard Barrier + Make-up Barrier)					
Barrier	Make-up Barrier	Post C-C [mm]	Max. wind speed [m/s]	Pull out Load (Fx) [kN]	Shear Load (Fy) [kN]
MK4	MK4	≤ 2400	32	20.6	1.7

b. (Standard Barrier + Make-up Barrier) + Debris Net* on Standard Barrier					
Barrier Make-up Barrier Post C-C Max. wind speed [m/s] Pull out Load Shear Load (Fx) [kN] (Fy) [kN]					
MK4	MK4	≤ 860	32	22.6	1.7

Note: Debris net coefficient of drag ≤ 0.46

Refer: TN 0011-00158



General Qualifications



These General Qualifications are applicable to all HAKI products and must always be read in conjunction with each products Technical Documentation (TD).

General Always check general product condition before use If in doubt always call by contracting a neuroscriptic

- If in doubt always ask by contacting a representative of HAKI
- Reject any damaged or rusty components
- HAKI products and systems provide temporary protection during construction activity.
- HAKI products are NOT tested or intended:
 - to withstand impact by any vehicle,
 - to support or provide control of the public,
 - for the containment of bulk materials.

Always Plan your works

- Take note of location, proximity to permanent and temporary hazard structures.
- Take note of dimensions, layout and access areas.
- Always identify both the fall hazard for the installer and the falling materials hazard for persons and property below.
- These identified hazards should also be considered on dismantling.
- HAKI strongly recommends seeking competent Work at Height advice if in any doubt about the installer's or other's safety.
- Note the component weight as given on the TD sheets and ensure suitable handling equipment is available.
- Ensure local site Risk Assessment / Method Statement detail is observed and followed.

Fixing selection

- All fixings should be confirmed as suitable for the chosen application site.
- Material type and thickness, edge proximity, depth of embedment, and proximity to other fixings, all impact the strength of a fixing. Please refer to manufacturer's instructions for fixing guidance and limitation.
- The dimensions for installation and the load capacity should be confirmed by the fixing manufacturer for each application.
- Competent fixings advice should be sought if in any doubt.

Fine mesh containment

- Note that the addition of any fine containment mesh (such as on barriers or safety nets) increases the wind load attracted to the supports.
- Technical advice must be sought before any such addition.

Weather

- HAKI products and systems can be adversely impacted by significant wind speeds. Please note limitations on product TD and take any recommended remedial action. If in doubt, contact a HAKI representative.
- If in doubt, cease work, and use additional protection measures as required.
- All safety systems should be kept clear of ice and snow.

Inspection

- All installed systems should be checked at least once every 7 days by a competent person, to ensure its continued integrity and that there are no signs of any potential failing.
- We recommend that these checks are recorded in a site log.
- Please ensure any defective product identified during inspection is replaced immediately.

Loading

- Any HAKI products subjected to loading, or used in anger, should be assessed to ensure it continues to provide the necessary protection. If this involves removing from service you must ensure the area is otherwise protected.
- The system should then be fully inspected, any components replaced as necessary, and the installation confirmed as fit for continued use by a competent person.

Storage

- HAKI recommends the use of its own storage and transit solutions.
- Take careful note of lifting and loading limits.
- All components should be stored in a manner that limits any detrimental environmental effect

due to weather or corrosive substances.

Traceability

• All HAKI products are traceable.

Кеу		
	Symbol	Meaning
1.	00	Tech Data
2.		If in doubt, check online @ www.HAKI.com
3.		If in doubt call HAKI on +44 (0)1227 711072
4	I	Always Check/ Always confirm
5		Fall Hazard
6		Do this
7	X	Don't do this
8		Be Aware
9	<pre>C</pre>	Recycle damaged materials
10	${\bf l} \stackrel{\leftrightarrow}{\leftarrow} {\bf l} {\bf$	Recommended Distance

Spinney House, Wilcox Close, Aylesham, Kent. CT3 3EP. Telephone: +44 (0) 1227 711072 vertemax@haki.com Registered in England No. 07254120 • VAT No. GB 992 7373 70

4.4		
11	×	Secure yourself against falling
12		Protect those below from falling equipment
13		Catch fan – Keep Clean from snow
14		Sheer Load
15		Tensile Load
16	C	Moment Load
17		Max Wind Load
18	+7	Check Weekly
19		Insert
20	×	Install
21	? Nm	Torque Spanner and settings

Spinney House, Wilcox Close, Aylesham, Kent. CT3 3EP. Telephone: +44 (0) 1227 711072 vertemax@haki.com www.HAKI.com Registered in England No. 07254120 • VAT No. GB 992 7373 70

22		Elat Hoad Scrowdriver
22	ð	Flat Head Screwdriver
23	C	Cross Head/Phillips Screwdriver
24		Tighten
25		Untighten
26		Tighten by hand
27	F € F <p< td=""><td>Drill and select appropriate anchor</td></p<>	Drill and select appropriate anchor
28		Floor/General
29		Concrete slab/floor
30		Timber Beam
31		Alu Beam

Spinney House, Wilcox Close, Aylesham, Kent. CT3 3EP. Telephone: +44 (0) 1227 711072 vertemax@haki.com www.HAKI.com Registered in England No. 07254120 • VAT No. GB 992 7373 70